



Pet Doors Designed for

Insect Screen Doors & Security Screen Doors

(3 Sizes - 6 Colours)

- **Easy to fit with simple Fitting Instructions**
- Can be fitted without taking door off
- UV Stabilised
- Spare Parts Available
- Slim fitting no interference
- Basic Handyman Tools required
- Fits to Standard Insect Screen Doors using Support L Bracket (Sold Separately)
- Fits to Stainless Steel Doors (refer Website)

ALSO AVAILABLE

owned & made



Timber Pet Door version available in Small, Medium & large (White only)



Glass Pet Door version available in Small & Medium (Clear only)

Code: PDS Small Opening Size 240mm (9½")high 190mm (7½") wide

Code: PDM
Medium
Opening Size
305mm (12") high
225mm (9") wide

Code: PDL Large Opening Size 400mm (15¾") high 260mm (10¾) wide



Fits Security Screen Doors



Small - Fitted to Security Door Code: PDS - Small Flap Opening: 240mm x 190mm



Security Door

Code: PDM - Medium
Flap Opening:
305mm x 225mm



Large - Fitted to Security Door Code: PDL - Large Flap Opening: 400mm x 260mm







Primrose







Brown

Bronze

Fits Stainless Steel Doors Petway recommends using



Small - Fitted to Stainless Steel Security Door

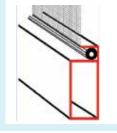
Petway recommends using
Single-Sided Sticky Back Foam
Tape between the two
frames to take up the extra gap
(Available at your local Hardware)
(Refer Stainless Steel Door Fitting
Video on our website)

Fits Insect Screen Doors

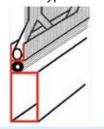
Using supporting L bracket (Sold separately)

See below if L bracket is required

Adaptor L Bracket **REQUIRED** for this type frame.









Small - Fitted to Insect Screen Door

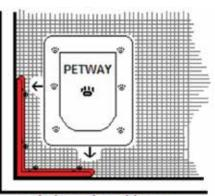


Bracket being fitted - **outside view**



Bracket fitted - inside view

L Bracket is a support bracket to fit the Security Pet Door to Standard Insect Screen Doors



push down then sideways

Colour Chart:

Security Pet Door: Six Colours







White



Primrose



Stone Beige



Brown



Bronze

Timber Pet Door: White only

Code: PDST - Small Code: PDMT - Medium





Glass Pet Door: Clear only

Code: PDSG – Small Code: PDMG – Medium



Pet Door Inside View



Glass Pet Door Small & Medium available



Timber Pet Door Small, Medium & Large available



Flexible Flap

Small, Medium

& Large available

Manufactured by:

12 Months Conditional Guarantee

Petway Access Doors

P.O. Box 127, Labrador. Gold Coast. Queensland. Australia. 4215. Tel: (07) 5574 5444 Fax: (07) 5594 9177 International Tel: +61 7 5574 5444

www.petway.com.au

Email: sales@petway.com.au

Available From:






Pet Doors Designed for

Timber Pet Doors: (3 Sizes - White Only)

- **Easy to fit with simple Fitting Instructions**
- Can be fitted without taking door off
- UV Stabilised
- Spare Parts Available
- Slim fitting no interference
- Basic Handyman Tools required
- Template provided for easy cut out
- Slide down Pet Lock-Out Panel provided
- Frames squeeze together for varying Timber Thickness



Timber Pet Door version available in Small, Medium & Large (White only)



Petway Timber & Security Pet Doors can be aligned to work together, best to fit the Security Pet Door first to enable alignment of Timber Pet Door correctly.

A Soft Flexible Flap (Sold Separately) is available so two flaps can work together. We recommend fitting the flexible flap to the Timber Pet Door.

ALSO AVAILABLE Security & Glass Pet Doors

Video Fitting Instructions available at: www.petway.com.au



owned & made



Pet Doors Designed for

Glass Pet Doors: (2 Sizes - Clear Only)

Small - Opening Size: 240mm x 190mm Medium - Opening Size: 305mm x 225mm

- Polycarbonate UV Stabilised
- Stainless Steel Screws
- Spare Parts Available
- Includes Slide-Up Locks & Pet Lock-Out Panel
- Frames squeeze together for varying Glass Thickness
 Type of Glass will need to be checked by Glazier to see if suitable for cutting



Unique Pet Lock-Out Panel included



ALSO AVAILABLE Security & Timber Pet Doors
Video Fitting Instructions available at: www.petway.com.au